



Finishes

1 Car models	S	 02
2 Panoramio	cars	 80
3 Car finishe	es	 11
4 Doors		 19
5 Operating	panels and Indicators	 22
6 Structures		 26







Walls

Joint


Floor

Checks Stainless Steel

No joint between panels

Granite Naturel Warwick





L03

Walls

Joint

Smooth panel

F6307 Burnt Strand




F2833 Sandstone



*M03 also available in Melamine





LO4

Walls

Joint

Car Walls Illumination

F7327 Popular Grey

No joint between panels

Vertical LED strips

F8830 Elemental Concrete



Finishes Catalogue


*M04 also available in Melamine






S01	Walls	Joint	Floor
	Stainless Steel Skinplate	No joint between panels	Anti-slip rubber Black





Walls Joint Floor Light Ivory RAL 1015 No joint between panels Pink Porriño natural granite Painted Sheet





Quartz	Walls	Joint	Floor
	Terracotta Red RAL 8815	Smooth panel	Intense Black natural granite
	Back Painted glass		



Matrix

Squared shaped cars with different arrangements of the glass walls.

Models M100, M200, M300: Framed glass.

Models M100d, M200d, M300d: Frameless glass.



We have a multitude of shapes for panoramic cars with one or more glass walls.




Vector

Polygonal or curved cars, with or without joints between glass panels.

Models V100, V300: Framed glass

Models M100d, M300d: Frameless glass








Century

Completely Curved glazed cars.

Models C100: Framed glasses.

Models C200: Frameless glasses.







Skinplates





Cream



Stainless Steel



Grey



Simil stainless steel

Painted Sheet



White RAL 9016





Pearl Light Grey RAL 9022



Black RAL 9005



Concrete Grey RAL 7023



Light Ivory RAL 1015



Pastel purple RAL 4009


2 Tariff Type 2

Metallic grey RAL 9006

Stainless Steel



Brushed





Checks



Polished





Available any other finish from:



Leather





^{*} Any other RAL available under request





Back painted glass



Metallic grey RAL 9006



White RAL 9003

2 Tariff Type 2 3 Tariff Type 3







Light Brown RAL 1236



Black Starlight RAL 0337



Terracotta Red RAL 8815



Green RAL 8615



White Pearl RAL 1013 (matt or gloss)



Aluminium RAL 9007



Bronze



Pistachio Green RAL 1164

Back painted glass (under request)



RAL 1586



RAL 2001



RAL 8017



RAL 9005



SILVER




RAL 5002





Laminates



Colors shown may vary from the actual color depending on the computer monitor settings or the printing conditions.



Melamina





Not in compliance with the standard EN 81.20





Floors

Anti-slip rubber 4,5 Kg / m²



Beige



Grey



Oak



Grey concrete



Blue



Black

Artificial Stone 49 kg/m²



Grey Expo



White North



Ethereal Glow



Rougui

Sand

- 2 Tariff type 2
- **3** Tariff type 3



Natural granite 56 kg / m²



Grey Pearl



Grey Quintana



Guyana

- 2 Tariff Type 2
- **3** Tariff Type 3
- 4 Tariff Type 4



Pink Porriño



Intense Black



Warwick Rubi



White Crystal



Black South Africa



White Trevi



Dark Blue Labrador

Metallic floor



Aluminum checkerboard 6 Kg/m²




Stainless steel 12 Kg/m²



Steel durbar plate 36 Kg/m²




Ceilings



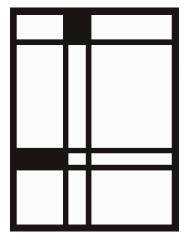
LED spots




Curved LED spots




LED Panel




Mondrian




Arte




Marco



Mosaic



Tinted glass



LED Bars



Indirect lighting



Skirting illumination



Car walls illumination



COP Illumination



Ceiling illumination


Mirrors



1/2 Height




Slim mirror panel




Full mirror

Handrail

STANDARD EN 81-20





- 1. Rectangular stainless steel
- 2. Rectangular skinplate
- 3. Straight tubular polished St. Steel
- 4. Curved tubular satin St. Steel
- 5. Curved tubular polished St. Steel
- 6. Curved tubular painted black

4.

Automatic door



Primed Stainless steel




Folding Bus door big vision panel



Big vision panel



Full glass door panels



Control panel in door frame.

Available for Carlos Silva, Elec Megom, Sprinte and New Lift.





Semi-automatic doors



Standard Vision panel



Big vision panel



Door finishes

Ероху

RAL 7032

STANDARD

OTHERS




Smooth Stainless steel

STANDARD



Patterned Stainless steel



finish from:





5. Operating panels & Indicators

Car Operating panels



Landing operating panels



Surface mounted anodised aluminum



Surface mounted anodised aluminum



With engraving on steel plate



With transparent window plate



Surface mounted



Surface mounted



With Display

Push buttons



Bas 120



Bas 120 Black



RT42



US91-EN



US95-EN



AT33RM



US90 Jumbo



US95 Jumbo



B3(Arkel)



B3 Black (Arkel)



V2-P(Arkel)

Indicators



SURFACE mounted

5. Operating panels & Indicators

Indicators









TFT 2,8" CARLOS SILVA

LCD10555 ARKEL

TFT 2385 LESTER

LCDA ARKEL









EAZ-TFT-45 2,8" NEWLIFT

TFT 5,6" CARLOS SILVA

TFT 4,3" Clearview DIGITAL ADVANCE

LIFTMEDIA ARKEL







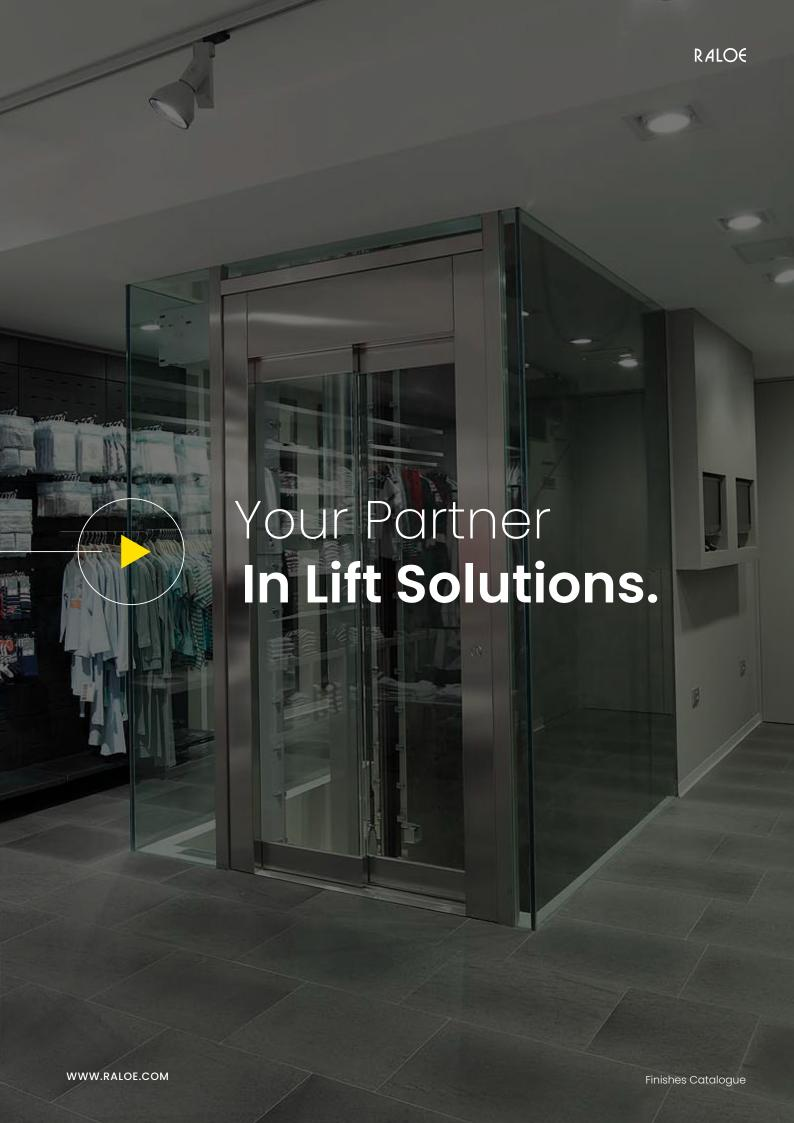


TFT 2381 LESTER


EAZ-TFT-110 5" EAZ-TFT-210 10,3" NEWLIFT

7" CARLOS SILVA

10" CARLOS SILVA







6. Structures

The structures for Passenger Lift and Home Lift give us flexibility, by eliminating architectural barriers and bringing solutions for the total accessibility.

STRUCTURES

▶ Colors





Advantages

The assembly time is reduced by over 60% compared to an installation with traditional construction system, with a clean, fast, and quiet product.

Absolutely respectful with the environment, both in the assembly process and industrial development.

Ease of assembly, makes this product highly simple to operate complying with the higher safety standards.



Characteristics

Multi-purpose technical solution for every building, they can be adapted to the different constructive requirements. Deluxe and Premium, TC series are designed to be integrated in the existing building and its environment.

